

How to Easily Integrate BIRT Reports into your Web Application

Rima Kanguri & Krishna Venkatraman Actuate Corporation

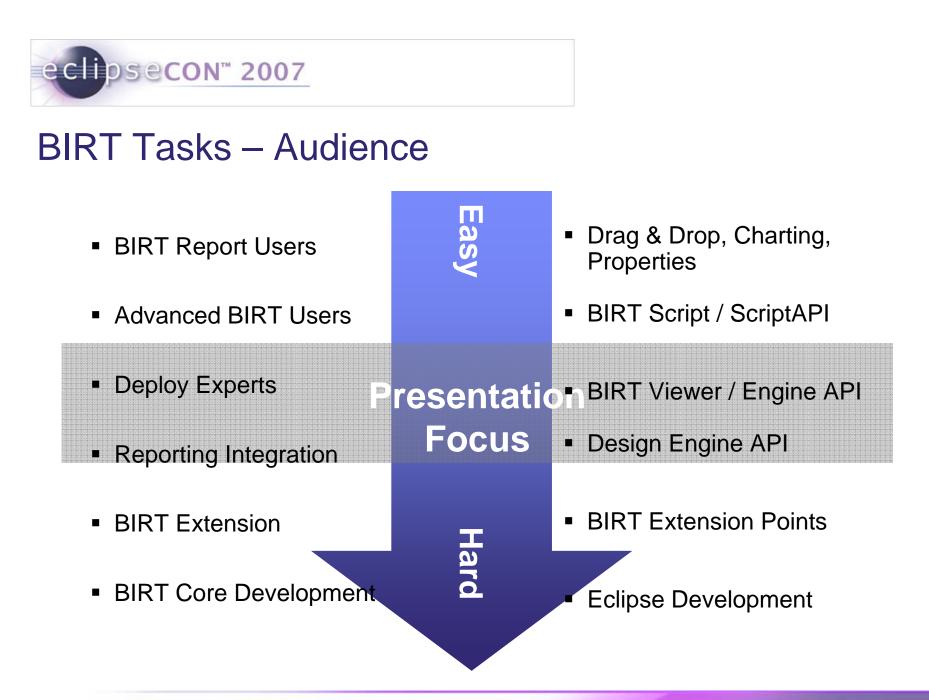


BIRT and us – Who are we? Who are you?

- Who are we?
 - Rima Kanguri
 - Actuate Corporation
 BIRT Committer
 - Krishna Venkatraman
 - Actuate Corporation BIRT Committer

• Who are you?

- Name, Company, technical background (C, SQL, java, reporting...)
- Experience with BIRT
- What are you hoping to get out of today's presentation?





Agenda

□ Brief Look at BIRT

□ What is a BIRT Web Application?

□ Creating a BIRT Web Application

Deploying a BIRT Web Application to an application server

□ Demonstration 1 – Creating a BIRT Web Application

Demonstration 2 – Integrating BIRT in existing Web Applications

□ BIRT Tag Library

□ Demonstration 3 – BIRT Tag Library

🗆 Q & A



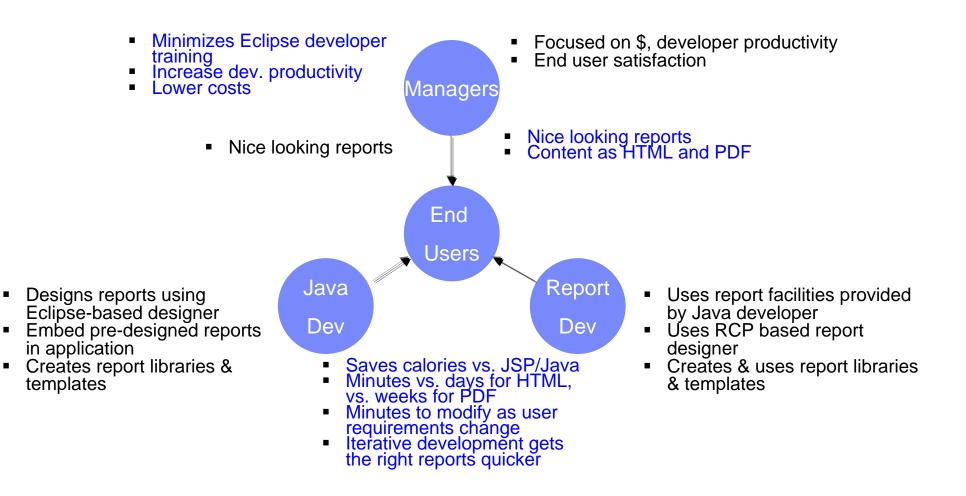
Brief Look at BIRT



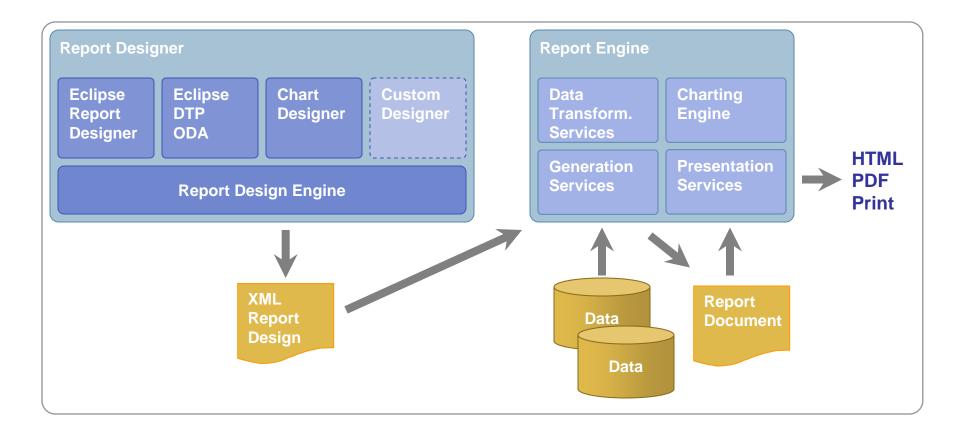
Reporting in BIRT

	Operational Reporting	Ad hoc Query & Reporting	Analytics/OLAP/Data Mining
•	n Reality, this is a Continuum:		
	 Operational reports Developer creates reports Very easy end user access Highly formatted Multiple output formats Date access can be complex BIRT Initial Focus 	 Simple ad hoc exploration of data Business user creates reports Fairly easy to use Typically limited formatting Interactive Minimal training Semantic layer hides complexity 	 Complex "Slice and Dice" of data Business user creates reports More complex to use Minimal formatting Very interactive Requires training Semantic layer/data cubes

BIRT Users & Benefits



High Level BIRT Architecture





Features at a Glance

Easy to use; web centric design metaphor

Report Design Perspective <u>File. E</u>dit Insert Page Element <u>D</u>ata <u>N</u>avigate Search Project <u>R</u>un <u>W</u>indow <u>H</u>elp Q 🛛 🛷 🏷 🗸 🛶 🗸 🚺 100% 💌 🟥 👰 Report Design - -»1 - -Palette 🔀 Data Explorer 23 🗄 OrderSummary.rptdesign 🗙 Normal Master Page XML Source Data Source: 📋 Data Source ··1·;··2···1···2···1···3···1···4···1···5···1···6···1···7·;·· Data Sets 률 Data Set (a) Report Parameters ORDERNUMB ORDERDATE REQUIREDDA SHIPPEDDATE STATUS CUSTOMERNU Views ER TE MBER row row row row row row ["ORDERNUM ["ORDERDATE ["REQUIREDD ["SHIPPEDDAT ["STATUS"] ["CUSTOMERN BER"] ŪΜ. AT. E"] - pavigator 🕄 Outline Workbench Q E 4 **Report Editor View** 🖃 😂 OrderStatus 3 .project Layout Preview Script 🔝 OrderSummary.rptdesign 🛨 😂 ReportJavaCode Resolution - Report & Problems 急 Author: Description Comments Created by: Eclipse BIRT Designer Version 2.0.0 Build <20051231-0746> User Properties Named Expressions Title: Event Handler Units: in -**BIRT Project**

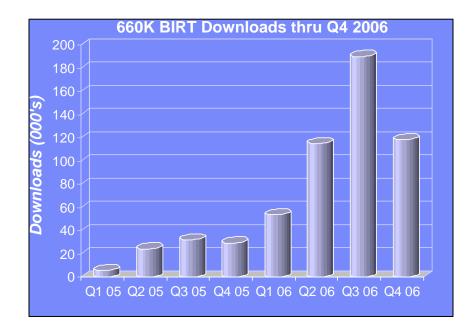


BIRT Market Momentum and Uptake

Sample Adopters To Date Since BIRT 1.0 Released in June 2005



BIRT Market Momentum and Uptake



"From my research, BIRT is a really big deal, it has legitimate traction in the market." *Stephen O'Grady, RedMonk*





The BIRT Web Application

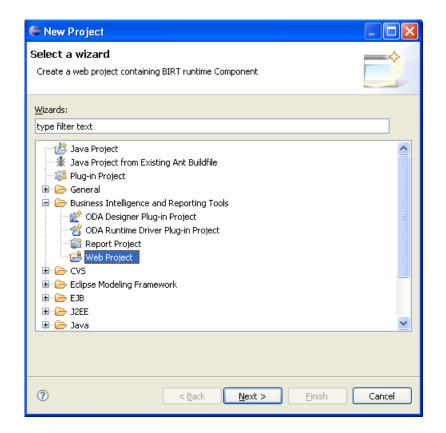


What is the BIRT Web Application?

- Set of tools
 - Makes it easy to embed BIRT Reporting functionality in J2EE web applications
- It contains -
 - BIRT engine
 - BIRT viewer
 - BIRT chart engine
 - BIRT tag library
- Leverages Web Tools Project (WTP)

Creating a BIRT Web Application

 Wizard allows a user to create a new BIRT Web Project





Creating a BIRT Web Application

Configuration dialog allows user to configure web.xml

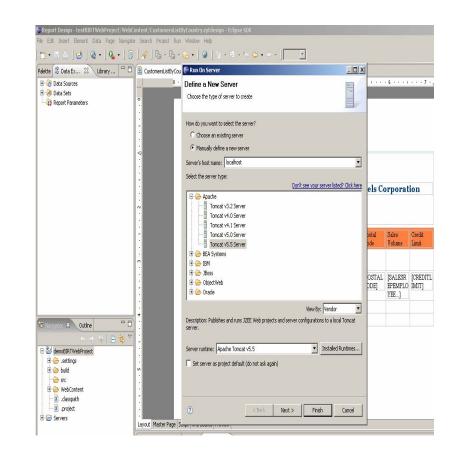
BIRT Web Project	_ 🗆 >	
BIRT Configuration Configure BIRT Deployment Settings defined in web.xml		
Deployment Folder Settings		
Resource Folder:	Select Folder	
Y:\birtResources	Select Folder	
Document Folder:		
	Select Folder	
Image Folder:		
/report/images	Select Folder	
ScriptLib Folder:		
/scriptlib	Select Folder	
Log Folder:		
/logs	Select Folder	
Other settings		
Only access the report and document under document folder		
Always overwrite the generated document file		
Select Log Level: WARNING		
DataSet Max Rows:		
O < Back Next >	Finish Cancel	

Deploying a BIRT Web Application to an Application Server

Easy to use wizard

eclipsecon[™] 2007

- Deploys web application to specified application server
- Supports application servers
 - such as Apache Tomcat, BEA
 - WebLogic, IBM WebSphere,
 - JBoss and more





Demonstration 1 - Creating a BIRT Web Application

- Create a new BIRT Web Project
- Create a new report design
- Deploy BIRT Web Application to an application server
- View the BIRT Report output



Demonstration 2 - Integrating BIRT Into Existing Web Applications

- Create a new standard Dynamic Web project
- Import BIRT Report Engine & Viewer into the web project
- Deploy BIRT Application to an application server
- View the BIRT Report output



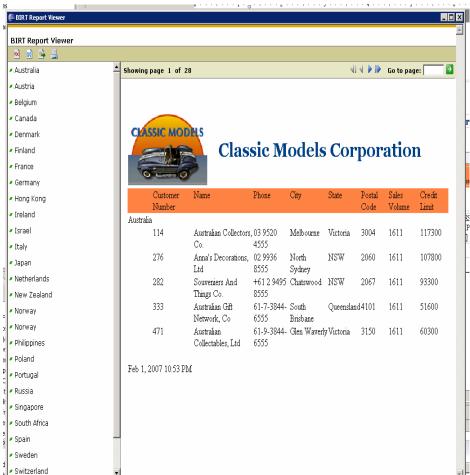
BIRT Tag Library

- JSP tag library
- Integrate BIRT Viewer functionality in a JSP page
- Defines the following tags
 - Viewer
 - Report
 - ParameterPage



BIRT Tag Library – Viewer Tag

- AJAX based viewer
- Supports
 - Page navigation
 - Table of content view
 - Data export
- Input
 - Report design
 - Report document
- Option to prompt for report parameters



BIRT Tag Library – Report Tag

- Non Ajax based viewer
- Input
 - Report design
 - Report document
- Supports
 - Output formats HTML, PDF, MS Word, etc.
 - Reportlets
 - Page range and page number
- Option to prompt for report parameters



BIRT Tag Library – ParameterPage Tag

- Prompts for report parameters based on the report design
- Allows users to write custom parameter page
- Supports
 - Cascading parameters
 - Dynamic parameters



Demonstration 3 – BIRT Tag Library

- Create a new JSP page with BIRT tags
- Add a Viewer tag
- Access the JSP page



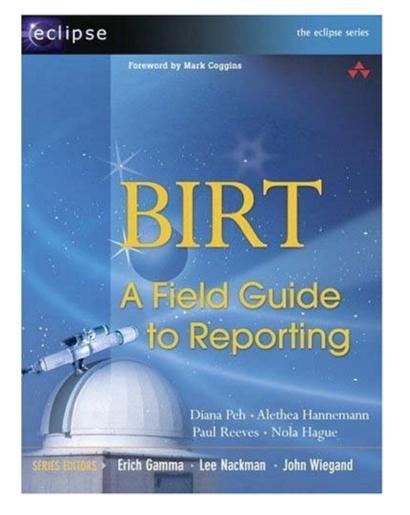
Installation options


- Eclipse Update manager
- Download birt-report-designer-all-in-one package from
 - http://download.eclipse.org/birt/downloads/build_list. php
- Download birt-wtp-integration package from http://download.eclipse.org/birt/downloads/build_list. php

BIRT Related Resources

- BIRT pages on Eclipse Web site http://www.eclipse.org/birt
- BIRT pages on Actuate Web site http://www.actuate.com/birt
- BIRT related blog http://birtworld.blogspot.com
- BIRT Newsgroup news://news.eclipse.org/eclipse.birt

Publications Available From Amazon





BIRT Related Sessions

- 1. (3644) Building Reports with BIRT · Long Tutorial Monday, 08:00, 10 hours | Room 3
- 2. (3612) Extending BIRT · Short Tutorial Monday, 13:30, 2 hours | Room 17
- 3. (3614) Report Integration The BIRT API's · Short Tutorial Monday, 16:00, 2 hours | Room 17
- 4. BIRT: Introduction to the Eclipse Business Intelligence & Reporting Tools Project - Long Talk Tuesday, 13:30, 45 minutes | Room 1
- Deploying Eclipse BIRT Report Web Applications using Eclipse WTP
 Long Talk

Wednesday, 10:15, 45 minutes | Room 2

- 6. Charting with Eclipse BIRT · Long Talk Wednesday, 11:15, 45 minutes | Room 2
- 7. Integrating Java code with Eclipse BIRT · Long Talk Thursday, 10:15, 45 minutes | Room 2
- 8. Dynamic BIRT Reporting Long Talk Thursday, 11:15, 45 minutes | Room 2
- 9. Implementing a BIRT ODA driver for an XML Database Short Talk
- 10. What's New For BIRT 2.2 · Demo

Please check for any updates to the schedule listed here.



Q/A